DINGLI Exceed · New Height

SPECIFICATIONS

| Size | Metric | British |
|----------------------------------|-------------|-------------------|
| Max. Working Height 🛕 | 28.00m | 91ft 10in |
| Max. Platform Height 🕒 | 26.00m | 85ft 4in |
| Overall Length 🕒 | 5.96m | 19ft 7in |
| Overall Width D | 2.50m | 8ft 2in |
| Overall Height(Rails Up) 🕒 | 4.13m | 13ft 7in |
| Overall Height(Rails Down) | 3.19m | 10ft 6in |
| Platform Size(Length×Width) | 5.48m×2.45m | 18ft×8ft |
| Platform Extension Size G | 2.10m | 6ft 11in |
| Ground Clearance | 0.23m | 9in |
| Wheelbase () | 4.10m | 13ft 5in |
| Turning Radius(Inside/Outside) | 3.50m/6.00m | 11ft 6in/19ft 8in |
| Tyres | 355/55D625 | 355/55D625 |

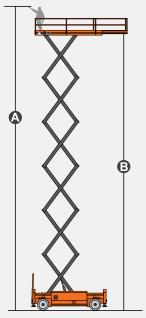
Performance

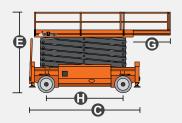
| Ferformance | | |
|---------------------------------|------------|------------|
| S.W.L | 1000kg | 2204lb |
| S.W.L On Extension | 1000kg | 2204lb |
| Max. Occupants (Indoor/Outdoor) | 4/4 | 4/4 |
| Gradeability | 40% | 40% |
| Travel Speed(Stowed) | 4.0km/h | 2.49mph |
| Travel Speed(Raised) | 0.3km/h | 0.19mph |
| Max. Working Slope | X-2°/Y-3° | X-2°/Y-3° |
| Up/Down Speed | 110/100sec | 110/100sec |
| | | |

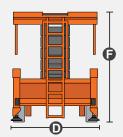
| Weight | | |
|----------------|---------|---------|
| Overall Weight | 19800kg | 43651lb |
| | | |

| Power | | |
|----------------|--------------|--------------|
| Diesel Engine | 55kW/2600rpm | 55kW/2600rpm |
| Diesel Tank | 130L | 34gal |
| Hydraulic Tank | 260L | 69gal |









HireSafe

HONEST, RELIABLE & REACTIVE SOLUTIONS FOR WORKING AT HEIGHT



CONTACT US

- 0800 865 4455
- ⊠ info@hiresafesolutions.com
- ⊕ www.hiresafesolutions.com





FEATURES

Standard Items

- Proportional Joystick Controls
- Self-Locking Gates
- Automatic One-Way Platform Extension Deck
- Four-Wheel Drive
- Four-Wheel Steering
- Automatic Braking System
- Self-Weight Lowering System
- Tubing Explosion-Proof System
- Onboard Fault Diagnostic System
- Tilt Alarm
- Motion Alarm
- Horn
- Hour Meter
- Hydraulic Oil Cooling System
- Flashing LED Beacon
- Foldable Guard Rails
- Drive Enable
- Manual Brake Release
- Lanyard Attachment Point
- Tie-Down And Lifting Points
- Automatic Leveling Hydraulic Outriggers
- Anti-Restart Engine Protection
- Emergency Pump
- Emergency Stop Button
- Platform Load Sense System
- Drivable At Full Height





HONEST, RELIABLE & REACTIVE SOLUTIONS FOR WORKING AT HEIGHT



CONTACT US

- C 0800 865 4455
- ∑ □ info@hiresafesolutions.com
- www.hiresafesolutions.com

